



Radial Lead Resettable Polymer PTCs


SC250-1000CZ0D

Features

- Radial leaded Devices
- Cured,flame retardant epoxy polymer insulating material meets UL94V-0 requirements
- Bulk packaging, or tape and reel available on most models
- u RoHS compliant and lead-free

Applications

- AC220V over-current protection
- u Power ports
- Customer Premises Equipment(CPE)



Electrical Parameters

Part Number	l _{hold} (A)	I trip (A)	V _{max} (V)	I _{max} (A)	P _{dtyp} (W)	Maximum Time To Trip		Resistance		
						Current (A)	Time (S)	R _{min} (Ω)	R _{max} (Ω)	R1 _{max} (Ω)
SC250-1000CZ0D	1.00	2.00	220	10	4.0	5.0	10.0	0.28	0.45	0.70

I $_{\text{hold}}\text{=}$ Hold current: maximum current at which the device will not trip at 25 $^{\circ}\text{C}$ still air.

Caution: Operation beyond the specified rating may result in damage and possible arcing and flame.

I $_{\text{trip}}$ = Trip current: minimum current at which the device will always at 25 $^{\circ}$ C still air.

V _{max}= Maximum voltage device can withstand without damage at rated current.

I _{max}= Maximum fault current device can withstand without damage at rated voltage.

T trip=Maximum time to trip(s) at assigned current.

P_{dtyp} = Typical power dissipation: typical amount of power dissipated by the device when in state air environment.

R $_{\text{min}}\text{=}$ Minimum device resistance at 25 $^{\circ}\text{C}$ $\,$ prior to tripping.

R _{max}= Maximum device resistance at 25°C prior to tripping.

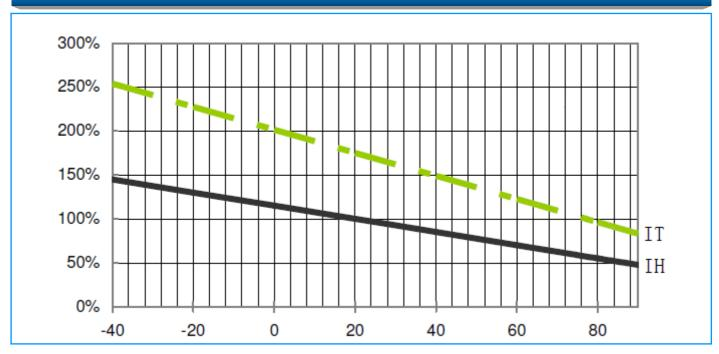
 $R1_{\text{max}}\text{=}$ Maximum resistance of device at $25^{\circ}\,$ C measured one hour after tripping.



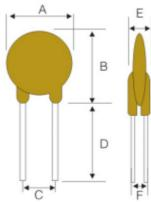
Radial Lead Resettable Polymer PTCs

SC250-1000CZ0D

Temperature Derating Curve



Dimensions



Part Number	А	В	С	D	Е	F	Lead
Fart Nulliber	Max.	Max.	Тур.	Min.	Max.	Тур.	Φ
SC250-1000CZ0D	14.0	19.1	5.1	7.6	3.5	1.5	0.80

Packaging Quantity

Part Number	Quantity (pcs/reel)
SC250-1000CZ0D	200