



SET 250V Time-Delay Series

Descriptions

SET 250V Time-Delay Series provide board level primary and secondary circuit protection in a wide variety of applications. With excellent inrush current withstanding capability, excellent reliability for thermal and mechanic shock, also have a high reliability and stable solder ability, end caps are available in gold/silver/nickel plated.



Features

- Time-Lag (Slow-Blow).
- Small size (6.1mm*2.5mm).
- Wide range of current rating available.
- Wide operating temperature range.

- Low temperature de-rating.
- RoHS compliant.
- Tape and Reel for automatic placement.
- Conflict free metals.

Applications

- LED lighting
- Notebook PC
- Battery devices
- LCD/PDP devices
- LCD backlight inverter
- Portable Devices
- Power supply
- Networking devices
- PC server
- Cooling fan system

- Storage system
- Telecom system
- Wireless base station
- White goods
- Game console
- Office equipment
- Digital camera
- Industrial equipment
- Medical equipment

@SOCAY Electronics Corp., Ltd. 2021 Specifications are subject to change without notice. Please refer to www.socay.com for current information.

www.socay.com







SET 250V Time-Delay Series

Electrical Characteristics

Part Number	Ampere Rating (A)	Voltage Rating Vac(V)	Breaking Capacity	Nominal Cold Resistance (Ohms)	l ² TMelting Integral(A ² .S)		
SET0250	0.25	250		0.860	0.145		
SET0300	0.30	250		0.620	0.162		
SET0315	0.315	250		0.550	0.189		
SET0375	0.375	250		0.470	0.200		
SET0400	0.40	250		0.380	0.238		
SET0500	0.50	250	50A@300V _{AC}	0.320	0.275		
SET0600	0.60	250		0.285	0.470		
SET0630	0.63	250		0.256	0.566		
SET0700	0.70	250		0.208	0.805		
SET0750	0.75	250		0.175	1.240		
SET0800	0.80	250		0.155	1.880		
SET1100	1.00	250		0.148	3.500		
SET1125	1.25	250	50A@250V _{AC}	0.102	4.760		
SET1150	1.50	250		0.085	6.305		
SET1200	2.00	250		0.044	8.950		
SET1250	2.50	250		0.043	16.025		
SET1300	3.00	250		0.033	21.560		
SET1315	3.15	250		0.029	22.750		
SET1350	3.50	250		0.027	27.050		
SET1400	4.00	250	200A@125V _{AC}	0.025	31.808		
SET1500	5.00	250		0.019	40.250		
SET1600	6.00	250		0.018	67.245		
SET1630	6.30	250		0.017	73.550		
SET1700	7.00	250		0.015	76.280		

SOCAY Electronics Corp., Ltd.

www.socay.com

@SOCAY Electronics Corp., Ltd. 2021 Specifications are subject to change without notice. Please refer to www.socay.com for current information.





SET 250V Time-Delay Series

Electrical Characteristics (Continue)						
Part Number	Ampere Rating (A)	Voltage Rating Vac(V)	Breaking Capacity	Nominal Cold Resistance (Ohms)	l ² TMelting Integral(A ² .S)	
SET2100	10.00	250	50A@300V _{AC}	0.0066	118.380	
SET2120	12.00	250	50A@250V _{AC}	0.0045	140.080	
SET2150	15.00	250	200A@125V _{AC}	0.0030	210.680	
SET2200	20.00	250		0.0020	358.080	

- Cold resistance and I²t value are pending due to fuse elements shall be customized;
- ♦ DC Cold Resistance are measured at <10% of rated current in ambient temperature of 25°C;
- Typical Pre-arching I²t are calculated at 10*In Current or 8ms;
- Min Interrupting Rating: 1.35*In.

Material Details

Part Name	Material
End caps	Gold/Silver Plated Brass Cap
Body	Non-Transparent Square Ceramic Tube
Fuse element	Cu-Ag Alloy wire

Product Characteristics

Item	Content	Reference Standards	
Product Marking	Brand, Ampere Rating	Socay marking standards	
Operating Temperature	-55 ℃ to 125℃	IEC60068-2-1/2	
Solderability	T=240℃±5℃,t=3sec±0.5sec, Coverage≥95%	MIL-STD-202, Method 208	
Resistance to Soldering Heat	10 sec at 260℃	MIL-STD-202, Method 210, Test condition B	
Insulation Resistance (after Opening)	10,000 ohms minimum	MIL-STD-202, Method 302, Test Condition A	
Thermal Shock	5 cycles, -65℃ / +125℃, 15 minutes at each extreme	MIL-STD-202, Method 107, Test Condition B	
Mechanical Shock	100G's peak for 6 milliseconds, 3cycles	MIL-STD-202, Method 213, Test I	
Vibration	0.03"amplitude, 10-55 Hz in 1 min. 2hrs each XYZ=6hrs	MIL-STD-202, Method 201	

SOCAY Electronics Corp., Ltd.

www.socay.com





SET 250V Time-Delay Series

Product Characteristics (Continue)					
Item	Content	Reference Standards			
Moisture Resistance	10 cycles	MIL-STD-202, Method 106			
Salt Spray	5% salt solution, 48hrs	MIL-STD-202, Method 101, Test Condition B			

Electrical Characteristics

Test Condition:

All electrical test is to be conducted with the ambient air at a temperature of 25±5°C.

Interrupting Rating:

Breaking Capacity: 50A@250Vac, 200A@125Vac.

• Operating Characteristics:

% of Ampere Rating(In)	Blowing Time
100% * In	4 hours Min
200% * In	120 secs Max
1000% * In	10ms Min

Average Time Current Curves 100 10 **Time in Seconds** 1 0.1 0.01 0.001 10 100 0.1 1 1000 **Current in Amperes** SOCAY Electronics Corp., Ltd.

www.socay.com

@SOCAY Electronics Corp., Ltd. 2021 Specifications are subject to change without notice. Please refer to www.socay.com for current information.

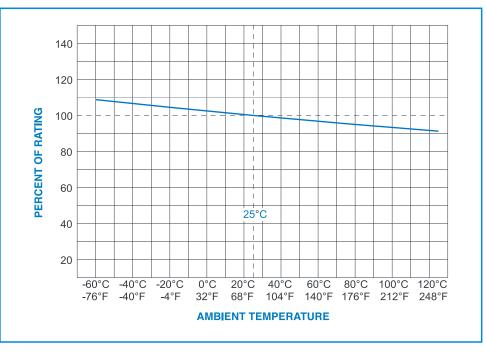




SET 250V Time-Delay Series

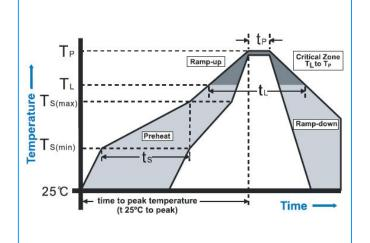
Environmental Characteristics

When choosing the fuse's specification, if the operating environmental temperature beyond the scope from 20~30°C, engineer should consider the environmental temperature's affection to fuses. Please refer: Temperature Rerating Curve:



Recommended Soldering Parameters

- ♦ Wave / Reflow Soldering Parameters: Solder paste process; Solder Pot Temperature: 260°C Max;Solder Dwell Time: 5 seconds max.
- ♦ Hand-Solder Parameters: Solder Iron Temperature: 300±5°C;Heating Time: 1~2s Max.



Reflow Co	ondition	Pb–free assembly	
	-Temperature Min (T _{s(min)})	150 ℃	
Pre Heat	-Temperature Max (T _{s(max)})	200 ℃	
	- Time (min to max) (ts)	60 -120 seconds	
Average r	amp up rate (Ts(max)to Tp)	5℃ /second max.	
Reflow	- Temperature (T∟)	220°C	
Kenow	- Time Max (T∟)	60 seconds	
Peak Tem	perature (T _P)	260℃ max	
Ramp-down Rate		5℃/second max	
Time 25℃ to peak Temperature (Tp)		8 minutes max	

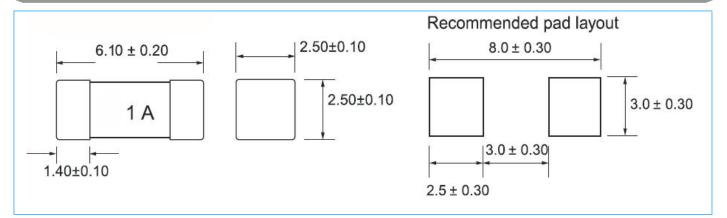
SOCAY Electronics Corp., Ltd.



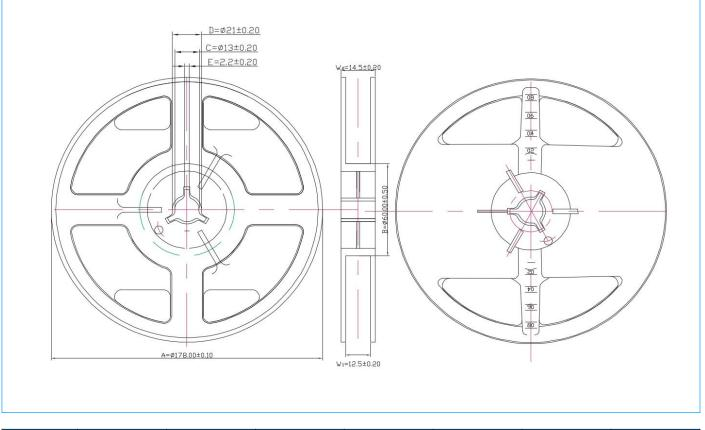


SET 250V Time-Delay Series

Dimensions and Structure (Unit: mm)



Packaging (Unit: mm)



Symbol	А	В	С	D	E	W1	W2
Spec.(mm)	178±0.10	60±0.50	13±0.20	21±0.20	2.2±0.20	12.5±0.20	14.5±0.20

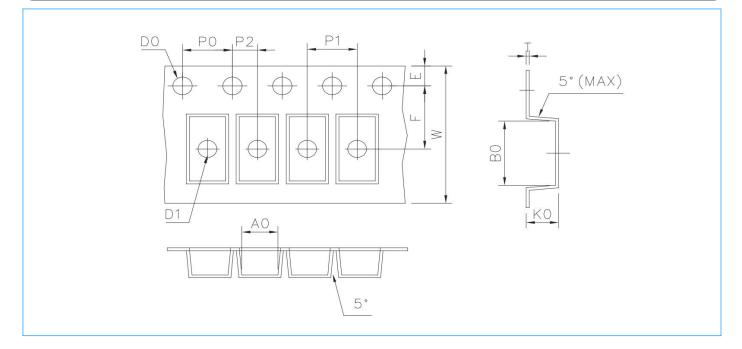
SOCAY Electronics Corp., Ltd.





SET 250V Time-Delay Series

Packaging (Unit: mm) (Continue)



Symbol	A0	В0	D0	D1	E	F
Spec.(mm)	2.70±0.10	6.40±0.10	1.50+0.10	1.50+0.25	1.75±0.10	5.50±0.10
Symbol	1/20		1		14/	
Symbol	K0	P0	P1	P2	W	t

Packaging Quantity

Part Number	Rated Current (A)	Packaging Option	Quantity
	≤1A	Tape & Reel	1500 PCS
SET 250V Time-Delay Series	>1A	Tape & Reel	1000 PCS