



Radial Lead Resettable Polymer PTCs


SC600-200SW0D

Features

- RoHS Compliant and Halogen-Free
- u Radial leaded Devices
- Cured,flame retardant epoxy polymer insulating material meets UL94V-0 requirements
- Operation Current: 0.20A, Maximum Voltage: 400Vdc,
 Operating Temperature: -40°C to +85°C

Applications

- u USB hubs, ports and peripherals
- u Power ports
- u IEEE1394 ports
- Motor protection
- Automotive application
- u Computers and peripherals
- General electronics



Electrical Parameters

	Part Number	I (A)	1 (0)	V _{max} (Vdc)	I _{max} (A)	P _{dtyp} (W)	Maximum Time To Trip		Resistance		
		I hold (A)	I _{trip} (A)				Current (A)	Time (S)	R _{min} (Ω)	R _{max} (Ω)	R1 _{max} (Ω)
	SC600-200SW0D	0.20	0.40	400	3.0	1.5	1.0	10.0	5.0	9.0	14.0

I hold= Hold current: maximum current at which the device will not trip at 25°C still air.

R min= Minimum device resistance at 25°C prior to tripping.

R $_{\text{max}}$ = Maximum device resistance at 25 $^{\circ}$ C prior to tripping.

R1_{max}= Maximum resistance of device at 25 $^{\circ}$ C measured one hour after tripping.

Caution: Operation beyond the specified rating may result in damage and possible arcing and flame.

Temperature Derating Chart - I hold (A)

Ambient Operation Temperature	-40℃	-20 ℃	0℃	23 ℃	30℃	40 ℃	50℃	60℃	70 ℃	85 ℃
Percentage Reduction	145%	130%	120%	100%	95%	88%	80%	71%	66%	56%

I trip= Trip current: minimum current at which the device will always at 25°C still air.

V max= Maximum voltage device can withstand without damage at rated current.

I max= Maximum fault current device can withstand without damage at rated voltage.

T trip=Maximum time to trip(s) at assigned current.

P_{dtyp.}= Typical power dissipation: typical amount of power dissipated by the device when in state air environment.

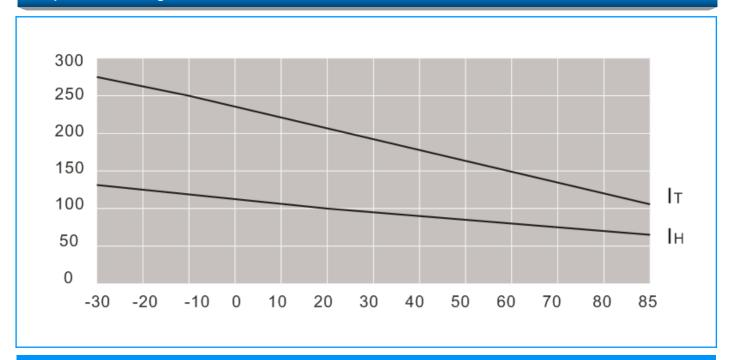




Radial Lead Resettable Polymer PTCs

SC600-200SW0D

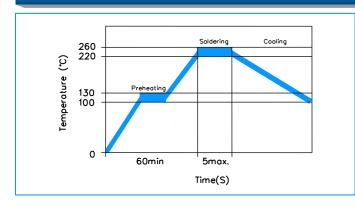
Temperature Derating Curve



Test Procedures and Requirement

Test	Test Conditions	Accept/Reject Criteria		
Resistance	In still air @25±2°C	$R_{min} \leq R \leq R_{max}$		
Hold Current	60 min, at I _{hold} , In still air @25±2°C	No trip		
Time to Trip	Specified current, V _{max} , @25±2°C	T≤Maximum Time To Trip		
Trip Cycle Life	V _{max} , I _{max} ,100 cycles	No arcing or burning		
Trip Endurance Vmax,24hours		No arcing or burning		

Soldering Parameters



Pre-Heating Zone	Refer to the condition recommended by the manufacturer. Max. ramping rate should not exceed 4°C/Sec				
Soldering Zone	Max. solder temperature should not exceed 260°C				
Cooling Zone	Cooling by natural convection in air				





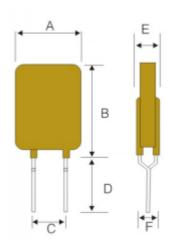
Radial Lead Resettable Polymer PTCs

SC600-200SW0D

Physical Specifications

Lead Material	0.03-1.85A Tin-plated Copper clad steel 2.50-5.00A Tin-plated Copper			
Soldering Characteristics	Solder ability per MIL-STD-202, Method 208E			
Insulating Material	Cured, flame retardant epoxy polymer meets UL 94V-0 requirements.			
Device Labeling	Marked with 'SC', voltage, current rating			

Dimensions



Part Number		Lead Material					
Part Number	A (Max)	B (Max)	C (Typ)	D (Min)	E (Max)	F (Typ)	Tinned Metal (mm)
SC600-200SW0D	9.5	19.5	5.1	7.6	6.5	/	Ф0.80

Packaging Quantity

Part Number	Quantity			
SC600-200SW0D	500 PCS			