

Radial Lead Resettable Polymer PTCs

SC30-600SZ0D

Features

- u RoHS Compliant and Halogen-Free
- u Radial leaded Devices
- Cured,flame retardant epoxy polymer insulating material meets UL94V-0 requirements
- **u** Operation Current: 6.00A, Maximum Voltage: 30Vdc, Operating Temperature: $-40^{\circ}C$ to $+85^{\circ}C$

Applications

- u USB hubs, ports and peripherals
- **u** Power ports
- u IEEE1394 ports
- u Motor protection
- u Automotive application
- u Computers and peripherals
- **u** General electronics

Electrical Parameters

Port Number		1 (0)	V _{max}	I _{max}	P _{dtyp}	Maximum Time To Trip		Resistance		
Part Number	I _{hold} (A)	I _{trip} (A)	(Vdc)	(A)	(W)	Current (A)	Time (S)	R _{min} (Ω)	R _{max} (Ω)	R1 _{max} (Ω)
SC30-600SZ0D	6.00	12.00	30	40	3.50	30.0	16.0	0.005	0.020	0.030

I $_{\text{hold}}\text{=}$ Hold current: maximum current at which the device will not trip at 25 $^\circ\!\!\mathbb{C}$ still air.

I $_{trip}\text{=}$ Trip current: minimum current at which the device will always at 25 $^\circ\!\!\mathbb{C}$ $\,$ still air.

V $_{\mbox{\scriptsize max}}\mbox{=}$ Maximum voltage device can withstand without damage at rated current.

I $_{\mbox{max}}$ = Maximum fault current device can withstand without damage at rated voltage.

T trip=Maximum time to trip(s) at assigned current.

P_{dtyp} = Typical power dissipation: typical amount of power dissipated by the device when in state air environment.

R $_{\text{min}}\text{=}$ Minimum device resistance at 25 $^\circ\!\!\mathrm{C}$ $\,$ prior to tripping.

R $_{max}$ = Maximum device resistance at 25 $^\circ\!\!\!\!\!^\circ C$ prior to tripping.


 $R1_{max}$ = Maximum resistance of device at 25 °C measured one hour after tripping.

Caution: Operation beyond the specified rating may result in damage and possible arcing and flame.

Temperature Rerating Chart - I hold (A)

Ambient Operation Temperature	-40℃	-20° ℃	0° C	23 ℃	30 ℃	40 ℃	50 ℃	60 ℃	70 ℃	85 ℃
Percentage Reduction	145%	130%	120%	100%	95%	88%	80%	71%	66%	56%

SOCAY Electronics Corp., Ltd.



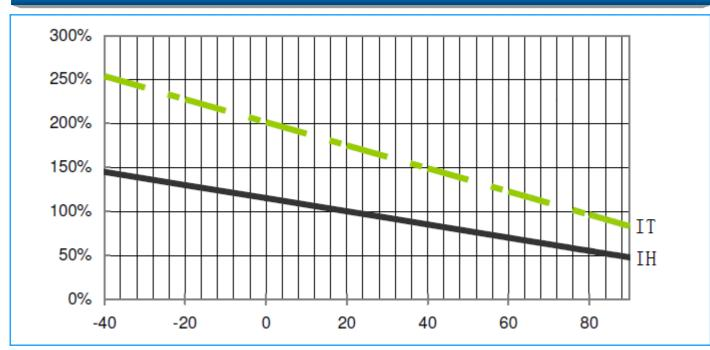


B HF RoHS

Radial Lead Resettable Polymer PTCs

SC30-600SZ0D

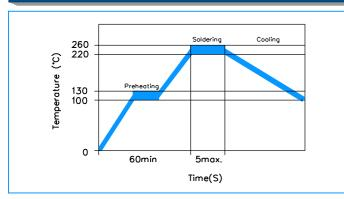
Temperature Derating Curve



Test Procedures and Requirement

Test	Test Conditions	Accept/Reject Criteria			
Resistance	In still air @25±2°C	$R_{min} \leqslant R \leqslant R_{max}$			
Hold Current	60 min, at I _{hold} , In still air @25±2°C	No trip			
Time to Trip	Specified current, V _{max} , @25±2°C	T≤Maximum Time To Trip			
Trip Cycle Life	V _{max} , I _{max} ,100 cycles	No arcing or burning			
Trip Endurance	Vmax,24hours	No arcing or burning			

Soldering Parameters



Pre-Heating Zone	Refer to the condition recommended by the manufacturer. Max. ramping rate should not exceed 4°C/Sec				
Soldering Zone	Max. solder temperature should not exceed 260°C				
Cooling Zone	Cooling by natural convection in air				

SOCAY Electronics Corp., Ltd.



B HF Rohs

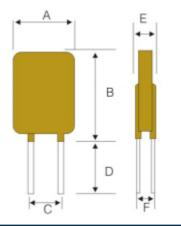
Radial Lead Resettable Polymer PTCs

SC30-600SZ0D

Physical S	pecifications
I Hysical C	pecifications

Lead Material	0.03-1.85A Tin-plated Copper clad steel 2.50-5.00A Tin-plated Copper				
Soldering Characteristics	Solder ability per MIL-STD-202, Method 208E				
Insulating Material	Cured, flame retardant epoxy polymer meets UL 94V-0 requirements.				
Device Labeling	Marked with 'SC', voltage, current rating				

Dimensions



Part Number		Lead Material					
Part Nulliper	A (Max)	B (Max)	С (Тур)	D (Min)	E (Max)	F (Typ)	Tinned Metal (mm)
SC30-600SZ0D	16.5	24.9	10.2	7.6	3.0	1.2	Φ0.80

Packaging Quantity						
Part Number	Quantity (pcs/reel)					
SC30-600SZ0D	500					