

Radial Lead Resettable Polymer PTCs

SC30-090SW0D

Features

- u **RoHS** Compliant and Halogen-Free
- Radial leaded Devices u
- u Cured,flame retardant epoxy polymer insulating material meets UL94V-0 requirements
- Operation Current: 0.90A, Maximum Voltage: 30Vdc, u Operating Temperature: -40°C to +85°C

Applications

- USB hubs, ports and peripherals u
- u Power ports
- u IEEE1394 ports
- Motor protection u
- Automotive application u
- Computers and peripherals u
- u General electronics

Electrical Parameters

Port Number	part Number L(A) L. (A) V max I max Pdyp		P _{dtyp}	Maximu To	ım Time Trip	Resistance				
Part Number	I _{hold} (A)	I _{trip} (A)	(Vdc)	(A)	(W)	Current (A)	Time (S)	R _{min} (Ω)	R _{max} (Ω)	R1 _{max} (Ω)
SC30-090SW0D	0.90	1.80	30	40	1.0	4.50	8.0	0.11	0.17	0.28

I hold= Hold current: maximum current at which the device will not trip at 25 $^\circ\!\!{\rm C}$ still air.

I trip= Trip current: minimum current at which the device will always at 25° still air.

V max= Maximum voltage device can withstand without damage at rated current.

I max= Maximum fault current device can withstand without damage at rated voltage.

T trip=Maximum time to trip(s) at assigned current.

P_{dtyp}= Typical power dissipation: typical amount of power dissipated by the device when in state air environment.

R _{min}= Minimum device resistance at 25℃ prior to tripping.


R $_{\text{max}}\text{=}$ Maximum device resistance at 25 $^\circ\!\mathrm{C}$ prior to tripping.

R1_{max}= Maximum resistance of device at 25℃ measured one hour after tripping.

Caution: Operation beyond the specified rating may result in damage and possible arcing and flame.

Temperature Rerating Chart - I hold (A)

Ambient Operation	-40° ℃	-20° ℃	0°C	23℃	30 ℃	40° ℃	50℃	60° ℃	70℃	85℃
Temperature		200		200					100	000
Percentage Reduction	145%	130%	120%	100%	95%	88%	80%	71%	66%	56%



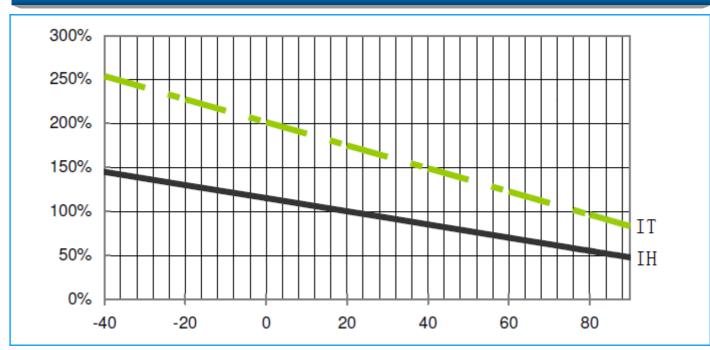


B HF RoHS

Radial Lead Resettable Polymer PTCs

SC30-090SW0D

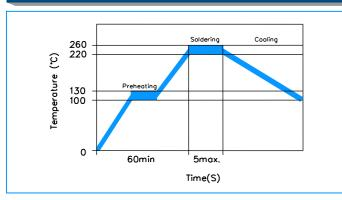
Temperature Derating Curve



Test Procedures and Requirement

Test	Test Conditions	Accept/Reject Criteria		
Resistance	In still air @25±2°C	$R_{min} \leq R \leq R_{max}$		
Hold Current	60 min, at I _{hold} , In still air @25±2°C	No trip		
Time to Trip	Specified current, V _{max} , @25±2°C	T≤Maximum Time To Trip		
Trip Cycle Life	V _{max} , I _{max} ,100 cycles	No arcing or burning		
Trip Endurance	Vmax,24hours	No arcing or burning		

Soldering Parameters



Pre-Heating Zone	Refer to the condition recommended by the manufacturer. Max. ramping rate should not exceed 4°C/Sec
Soldering Zone	Max. solder temperature should not exceed 260°C
Cooling Zone	Cooling by natural convection in air

SOCAY Electronics Corp., Ltd.

www.socay.com



B HF Rohs

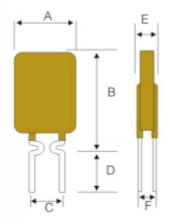
Radial Lead Resettable Polymer PTCs

SC30-090SW0D

D	1000	O	-1
Phy			
	Joioui		ations

Lead Material	0.03-1.85A Tin-plated Copper clad steel 2.50-5.00A Tin-plated Copper
Soldering Characteristics	Solder ability per MIL-STD-202, Method 208E
Insulating Material	Cured, flame retardant epoxy polymer meets UL 94V-0 requirements.
Device Labeling	Marked with 'SC', voltage, current rating

Dimensions



Part Number		Lead Material					
Part Number	A (Max)	B (Max)	С (Тур)	D (Min)	E (Max)	F (Typ)	Tinned Metal (mm)
SC30-090SW0D	8.2	16.0	5.1	5±1	3.0	0.9	Φ0.50

Packaging Quantity				
Part Number	Quantity (pcs/reel)			
SC30-090SW0D	1000			