



Radial Lead Resettable Polymer PTCs

SC6-090SW0A

Features

- RoHS Compliant and Halogen-Free
- Radial leaded Devices
- Cured,flame retardant epoxy polymer insulating material meets UL94V-0 requirements
- Operation Current: 0.90A, Maximum Voltage: 6Vdc,
 Operating Temperature: -40[°]C to +85[°]C

Applications

- Computers and peripherals
- Power ports
- General electronics

Electrical Parameters

Part Number	I _{hold} (A)	I _{trip} (A)	V _{max} (Vdc)	l _{max} (A)	P _{dtyp} (W)	Maximum Time To Trip		Resistance		
						Current (A)	Time (S)	R _{min} (mΩ)	R _{max} (mΩ)	R1 _{max} (mΩ
SC6-090SW0A	0.90	1.80	6	40	0.60	2.70	10	90	180	270

I $_{\text{hold}}\text{=}$ Hold current: maximum current at which the device will not trip at 25 $^\circ\!\!\mathrm{C}$ still air.

I $_{trip}\text{=}$ Trip current: minimum current at which the device will always at 25 $^\circ\!\mathbb{C}$ still air.

V max = Maximum voltage device can withstand without damage at rated current. I max = Maximum fault current device can withstand without damage at rated voltage.

T trip=Maximum time to trip(s) at assigned current.

P_{dtyp} = Typical power dissipation: typical amount of power dissipated by the device when in state air environment.

R $_{\text{min}}\text{=}$ Minimum device resistance at 25 $^\circ\!\!\!\!\mathrm{C}$ $\,$ prior to tripping.

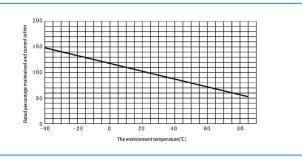
R $_{\text{max}}\text{=}$ Maximum device resistance at 25 $^\circ\!\!\!\mathrm{C}^\circ$ prior to tripping.

 $R1_{max}\text{=}$ Maximum resistance of device at 25 $^\circ\,$ C measured one hour after tripping.

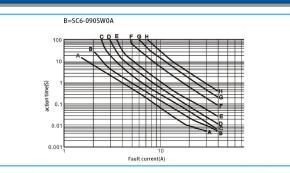
Caution: Operation beyond the specified rating may result in damage and possible arcing and flame.

Part Number	Maximum Ambient Operation Temperature									
	-40 ℃	-20° ℃	0 ℃	25 ℃	40 ℃	50 ℃	60℃	70 ℃	85℃	
				ŀ	lold Current	(A)				
SC6-090SW0A	1.31	1.17	1.04	0.90	0.75	0.69	0.61	0.55	0.47	

Average Time Current Curves




Temperature Rerating Curve



SOCAY Electronics Corp., Ltd.

www.socay.com





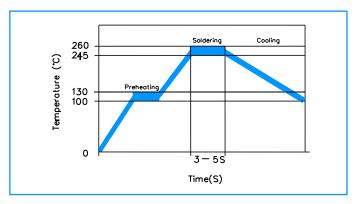
Radial Lead Resettable Polymer PTCs

SC6-090SW0A

Test Procedures and Requirements

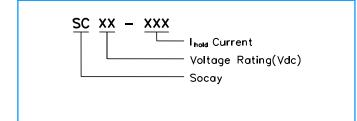
Test Item	Test Conditions	Accept/Reject Criteria		
Resistance	In still air @25℃	R _{min} ≤R≤R _{max}		
Hold Current	60 min, @ I _{hold}	No trip		
Time to Trip	Specified current, V _{max} , @25°C	T≤Maximum Time To Trip		
Frequency Current Withstand	V _{max} / I _{max} ,15 minute	Resistance change rate: ≤50%		
Trip Endurance	V _{max} / I _{max} ,24 hours	No arcing or burning		

Soldering Parameters

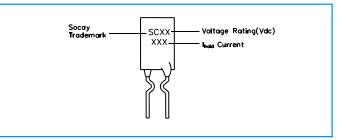


Pre-Heating Zone	Refer to the condition recommended by the manufacturer. Max. ramping rate should not exceed 4°C/Sec				
Soldering Zone	Max. solder temperature should not exceed 260 $^\circ\!\!\!\mathrm{C}$				
Cooling Zone	Cooling by natural convection in air				

Part Numbering



Part Marking



Packaging and Storage

Part Number	Quantity
SC6-090SW0A	1000Pcs/Bag or 2000Pcs/Box

SOCAY Electronics Corp., Ltd.

SOCAY Electronics Corp., Ltd. 2018
 Specifications are subject to change without notice.
 Please refer to www.socay.com for current information.

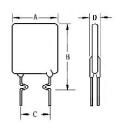




Radial Lead Resettable Polymer PTCs

SC6-090SW0A

Dimensions



Part Number		Lead Material			
	A (Max)	B (Max)	С	D (Max)	Tinned Metal (mm)
SC6-090SW0A	6.5	11.5	5.1±0.5	3.0	24 AWG/Φ0.5

SOCAY Electronics Corp., Ltd.

RevisionAugust 08, 2018

www.socay.com